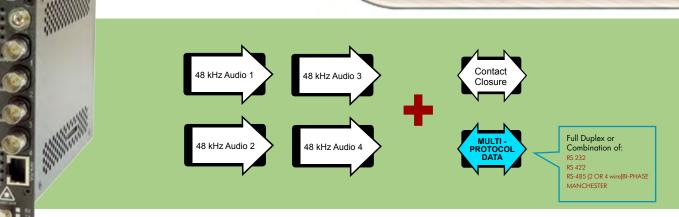


DigiCool™

Four Simplex Channels of 48 kHz Digital Audio, One Bi-directional Multi-protocol Data and One Full Duplex Contact Closure over One Multimode or Singlemode Fiber



FEATURES

- Four Uni-directional Channels of 48 kHz Digitally Encoded Audio over one Fiber
- Transparent Audio Transmission, No SRC Processing
- Low Power Consumption
- High Efficiency, Isolated Power Supply
- One Channel of Bi-Directional Multi-protocol Data and Contact Closure
- Laser Based Systems for Multimode and Singlemode Fiber
- Surface Mount Technology (SMT) for High Reliability and Repeatability
- SpectraSmart[™] PC Based NeFourrk Management
- Local LED Status Indicators to Monitor Critical
- System Diagnostics and Performance Parameters
- ST, FC Optical Connector
- Hot Swappable Rack Cards
- Back Biased Photo Detector Circuitry for Stable Optical Laser Output Over Full Temperature Range
- Meets NEMA TS1 / TS2 & CALTRANS Specifications
- Meets EIA RS-170, RS-343A Formats
- Utilizes Internal Switching Power Supplies
- Automatically Resettable Solid-State Current Limiters
 on All Power Lines: Provides Equipment Protection
- Wide Optical Dynamic Range: Optical Attenuators are Never Needed
- BNC Connectors for Audio
- RJ45 Connector for Data and Contact Closure

DESCRIPTION

The FT/FR-4AD1C1G/1C1G-x series fiber optic transmission system that takes advantage of Meridian's new digital encoding technology transmits following signals over one multimode or singlemode fiber:

- 1. Four Simplex 48 kHz digital audio
- 2. One user selectable, full duplex RS-232, RS-485 (2 or 4 wire), RS-422, Manchester, Bi-Phase or in combination
- 3. One bi-directional contact closure

The functionality of FT/FR-4AD1C1G/1C1G-x series is further enhanced by its compatibility with Meridian's PC based SpectraSmart, NeFourrk Management and Remote Diagnostic Software System. SpectraSmart supervises the operating parameters of the transmission system such as status on video levels, sync, carrier detect, voltage, temperature, optical levels, data present etc. See the SpectraSmart brochure for more details.

CONFIGURATIONS

The FT/FR-4AD1C1G/1C1G-x products are available as rack mount cards that can be installed in Meridian's card chassis, desk chassis and 19" racking frames. This system can be configured in either star (module to rack) or trunking (rack to rack) configurations. These systems can be made a standalone system by using the SR-500/s, 1 slot desk / wall mount chassis (87VAC-264VAC).

MARKETS

- $\sqrt{}$ Security and Surveillance
- √ Intelligent Transportation System (ITS)
- $\sqrt{}$ Access Control Systems
- ✓ Campus Lecture NeFourrks

SPECIFICATIONS:

Audio Inputs (Tx)

Unbalanced AES-3ID Sample Rate
Input Impedance
Minimum Input Signal
Maximum Input Signal
Return Loss

Audio Outputs (Rx)

Unbalanced AES-3ID Sample Rate	
Input Impedance	
Output Voltage	
DC Offset	
Jitter	
Return Loss	

Data

Formats

Data Rate (RS-232 Data Rate (RS-422, RS-485) Bit Error Rate

Contact Closure

Rate	
Contact Rating	
Contact Bounce Time	

Optical

Fiber Data Rate


Connectors

Audio	75 Ohm BNC (G
Optical	ST, FC
Data and Contacts	RJ45 Connector
Power (module)	See SR-500 Broo

Power **

Card

5 Watts



32 kHz - 48 kHz 75Ohms, +/-20%, 0.1MHz to 6.0MHz 1.0 Vpp, +/-20% into 750hms <50mV <20ns >15dB, 0.1 to 6.0MHz

RS-232 w/ full speed handshake, RS-485, RS-422, Manchester or **Bi-Phase** DC to 125 Kb/s DC to 250 Kb/s 10-9*

10 Hz.(Per Channel) 0.3A, 30V AC / DC 5 ms

350 Mb/s

Indicators (LEDs)

1 - Green Power On 1 - Bi-color 1 - Bi-color 4 - Bi-color 2 - Green 2 - Green

TX Carrier/ Laser Over Current RX Carrier - Present / Error Audio Present Tx/Rx Data Present Contact Closure Present

Physical Dimensions (Card)

Weight (Card) No. of Slots Module

20 (W) x 127 (H) x 160 (D) mm $(0.8 \times 5.0 \times 6.3 \text{ inch})$ 450 gms (16 Oz) 1 See SR-500 Brochure

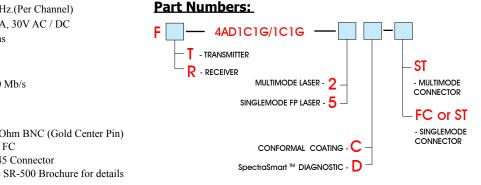
Enviromental

Operating Temperature Storage Temperature Relative Humidity

-34°C to +74°C -55°C to +85°C 0 to 95% Non-condensing

Quality MTBF

>170,000 hours @ Ground Fix 35°C per MIL217F



* measured @ max. optical budget

** Due to variations of drivers and diagnostic options, power shown @ max value



OPTICAL:

Fiber Type/Size (um)	Optical Output (dBm)	Receiver Sensitivity (dBm)	Optical Budget (dB)	Wavelength (nm)	Optical Connector	Optical Dynamic Range (dB)
Multimode (Laser) 9 / 125	-5	-25	20	1300/850	FC	23
Singlemode (FP Laser) 9 / 125	-5	-25	20	1310/1550	ST, FC	23

