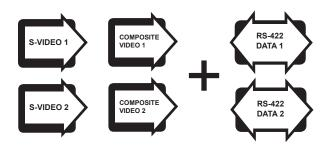
DT/DR-2S2W2F/2F-x

DigiFlex™

Digitaly Encoded Two Channels 10-Bit 7MHz S-Video and Two Channels 10-Bit 7MHz Composite Video Multiplexer with Two Full Duplex RS-422 Data Channels



DESCRIPTION:

The DT/DR-2S2W2F/2F-x series products incorporate digital encoding technology. This fiber optic module transmits 2 real-time, simplex 10-bit (7 MHz) S-Video plus 2 real-time, Unidirectional 10-bit (7 MHz) Composite Video and 2 full-duplex RS-422 data channels over one optical fiber. These data formats are also compatible with bi-phase & Manchester encoding schemes. Both Multimode and Singlemode fiber versions are available. Meridian's digital product line incorporates plug-in personality signal cards to easily configure a wide variety of module types. The functionality of the DT/DR-2S2W2F/2F-x series products is enhanced by their compatibility with Meridian's PC based SpectraSmart Network Management & Diagnostic Software system. SpectraSmart supervises the operating parameters of the transmission system such as the status on video levels, sync, digital carrier detect, voltages, temperatures, optical levels etc. See SpectraSmart brochure for further details.

CONFIGURATIONS:

The DT/DR-2S2W2F/2F-x product family is available as rack mount cards and modules that can be installed in either Meridian's desk chaises or in 19" racking frames. This system can be configured in either star (module to rack) or trunking (rack to rack) configurations. These systems can be made a standalone system by using the SR-1000/s, 2 slot desk / wall mount chassis (87 VAC- 264VAC)

MARKETS:

- $\sqrt{}$ Intelligent Transportation Systems (ITS)
- $\sqrt{}$ Security and Surveillance
- ✓ Access Control



FEATURES:

- 10 Bit Video Digital Encoding
- Real Time S-Video, Composite Video & Data-Transmission
- 7 MHz Video Bandwidth
- Meets RS-250C Short Haul Transmission Specifications
- NTSC, PAL, SECAM Compatible
- Full Dupplex RS-422 data channels. Compatible with Manchester, Bi-phase encoding schemes
- Wide Optical Dynamic Range: Eliminates Need For Optical Attenuators
- Laser Based Systems for Multimode and Singlemode
- Surface Mount Technology (SMT) for High Reliability and Repeatability
- SpectraSmartTM Network Management Compatible
- Local LED Status Indicators to Monitor Critical System Diagnostics for Performance Parameters
- ST, FC Optical Connector
- Hot Swappable Cards
- Laser Back Biased Photo Detector Circuitry for Stable Optical Output Over Full Temperature Range
- S-Video Connector
- Meets EIA RS-170, RS-343A Formats
- DB 9 Type Connectors for Data

SPECIFICATIONS: -

S-Video & Composite Video

Formats	NTSC, PAL, SECAM
Voltage/Impedance	¹ Vp-p, 75 Ohm, 1.5 Vp-p max.
Bandwidth	[–] 5 Hz to 6.8 MHz @ -3 dB
Differential Gain	_<0.6%
Differential Phase	_<0.3°
SNR	>67 dB (weighted)*
Return Loss	>30 dB
Field Tilt	_<0.5%

Data

FormatsRS-422, Manchester, Bi-phaseData RateDC to 1Mb/sBit Error Rate10-9*

Optical

Fiber Data Rate

Connectors

S-Video	S-Video Connector
Composite Video	75 Ohm BNC (Gold Center Pin)
Optical	ST, FC
Power (module)	See SR-1000 Brochure for details
Data	DB9 Female

500 Mb/s


Power **

Card

* measured @ max. optical budget

** Due to variations of drivers and diagnostic options, power shown @ max value

8 Watts





DT-2S2W2F/2F-x Transmitter

Indicators (LEDs)

1 - Green	Power On
1 - Bi-color	TX Carrier/ Laser Over Current
1 - Bi-color	RX Carrier - Present / Error
1 - Green	RX Optical Signal -Present/Absent
4 - Bi-color	Video Present / Overload
4 - Green	Video Sync. Present
4 - Green	Data Present

Physical

Dimensions (Card)	160 mm (6.3") L, 127 mm (5") H
	44mm (0.80")W
Weight (Card)	450 gms (16 Oz)
No. of Slots	2

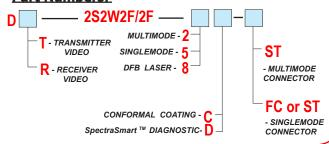
Enviromental

Operating Temperature	-40°C to +74°C
Storage Temperature	-55°C to +85°C
Relative Humidity	0 to 95% Non-condensing

Quality MTBF

>170,000 hours @ Ground Fix 35°C per MIL217F

Part Numbers:



2 FULL DUPLEX RS-422, BI-PHASE OR MANCHESTER IN/OUT

MONITOR 1

MONITOR 2

MONITOR 3

MONITOR 4

DR-2S2W2F/2F-x Receiver

OPTICAL:

Fiber Type/Size (um)	Optical Output (dBm)	Receiver Sensitivity (dBm)	Optical Budget (dB)	Wavelength (nm)	Optical Connector	Optical Dynamic Range (dB)
Multimode (FP Laser) 62.5 / 125	-3	-24	21	1300 / 850	ST	24
Singlemode (FP Laser) 9 / 125	-3	-24	21	1310 / 1550	ST, FC	24
Singlemode (DFB Laser) 9 / 125	+3	-24	27	1310 / 1550	ST, FC	24

Meridian Technologies Inc.

700 Elmont Road. •Elmont, NY 11003 • 516. 285. 1000 • FAX 516. 285. 6300 • E-mail sales@meridian-tech.com

www.meridian-tech.com